





Antimicrobial Medical Adhesive tape

A critical technological advance in the field of medical adhesive tape: TRIOMED[™] incorporates a powerful antimicrobial to control microbiological contamination (fungi, bacteria, viruses)



Laboratory tested advantages of the TRIOMED[™] Active Antimicrobial Medical Adhesive Tape

- Proven to kill on the external surface of the tape at least 99.99% of Staphylococcus aureus MRSA, Enterococcus faecalis VRE, Klebsiella Pneumoniae, Pseudomonas aeruginosa, Escherichia coli, Acinetobacter baumannii, and Influenza A H1N1
- Non-cytotoxic and non-irritating
- Releases no chemicals on the patient
- Hypoallergenic





tire de la Santi



Australian Government


Indications for use:

■ The TRIOMED[™] Active Medical Adhesive Tape is a single use, disposable device intended for general securement of tubing, wound dressings, electrodes or any other device attachment.

- Latex free
- Made with a conformable and flexible non-woven

Provides a strong and reliable fixation, comes in rolls and is easy to cut, remove paper backing and place over intended area

- 5 year shelf life (proven efficacy)
- NO more wastage



IB BIOMEDICAL

14163 boul. Du Curé Labelle Suite 50 Mirabel, Québec, Canada J7J 1M3 triomed@triomed.com



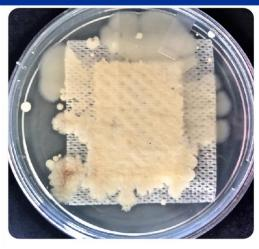
Neutralizes 99.99% of harmful pathogens on contact

All Scientific and clinical studies indicate that the external surfaces of medical & surgical tapes and dressings commonly used in healthcare settings are contaminated with pathogenic bacteria and may serve as a significant source of infection.


The patented TRIOMED[™] Active technology incorporates a broad-spectrum and powerful Tri-Iodide antimicrobial engineered to eliminate this infection risk.

The TRIOMED[™] Active Antimicrobial Medical Adhesive tape will effectively kill on its external surface harmful infections and is the only existing solution to stop this widespread contamination.

Study comparing the microbiological contamination of commercially available medical tapes versus TRIOMED[™] Active tape after only 1 hour on a patient.



* Microbiological contamination of Commercially available tapes



VS

* NO microbiological contamination on TRIOMED™ Active Antimicrobial Medical Adhesive tape

<u>Conclusion</u>: As evidenced by pictures above, the commercially available tape's external surface is microbiologically contaminated and being digested by the infection source, while the TRIOMED[™] Active tape maintains its microbiological integrity.

REFERENCES: Scientific publications on medical tape and dressing contamination:

1. Redelmeier, DA and Livesley, NJ, Adhesive Tape and Intravascular-Catheter Associated Infections. J Gen Intern Med. Vol. 14, p. 373-375, 1999.

2. Lavelle BE. Reducing the Risk of Skin Trauma Related to Medical Adhesives. Managing Infection Control. June 2004.

3. Harris PNA, et al. Adhesive Tape in the Health Care Setting: Another High-Risk Fomite? Medical Journal of Australia. Vol. 196:1, p. 34, Jan. 16, 2012.

5. Wilcox MH, et al. A Five Year Outbreak of Methicillin-Susceptible Staphylococcus aureus Phage Type 53,85 in a Regional Neonatal Unit. Epidemiol Infect. Vol. 124. P. 37-45, 2000.

6. Dickinson M, et al. Diagnosis and Successful Treatment Complicating Endotracheal Intubation: Cutaneous Zygomycosis (Mucormycosis). Chest. Vol. 114. p. 340-342, 1998.

7. Everett ED, et al. Rhizopus Surgical Wound Infection Associated With Elasticized Adhesive Tape Dressings. Arch Surg. Vol. 114. P. 738-739, 1979.

8. Arias KM. Contamination and Cross Contamination on Hospital Surfaces and Medical Equipment. Initiatives in Safe Patient Care. Accessed at: www.intiatives-patientsafety.org 9. Cady,M,DO , Gross ,L,Lee, I.V Tape: A potential vector for infection.J.APSF,2011

10. G.Christiaens ,M.P Hayette, D.Jacquemin ,P.Melin ,J.Mustsers ,P. De Mol : An outbreak of Absidia Corymbifera infection associated with bandages contamination in a burns unit , The Journal of Hospital infection , September 2005, volume 61, issue 1, P.88

> TRIOMED INNOVATIONS EUROPE S.A. Chaussée de Nivelles, 167 7181 Arquennes, Belgique

^{4.} Berkowitz DM, et al. Adhesive Tape: Potential Sources of Nosocomial Bacteria. Applied Microbiology. Vol. 28, No. 4. P. 651-654, October 1974.